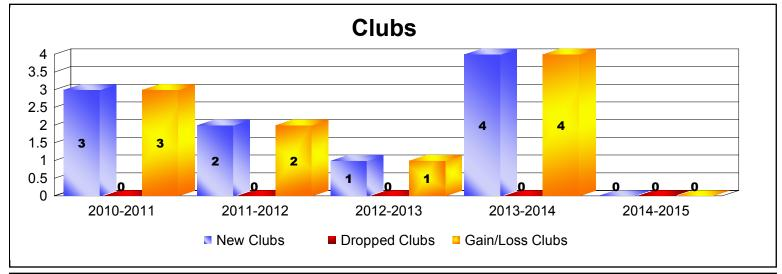
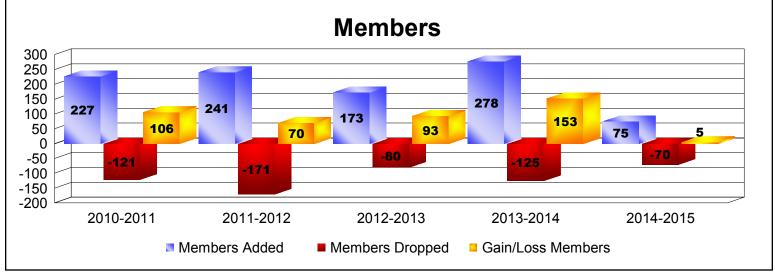
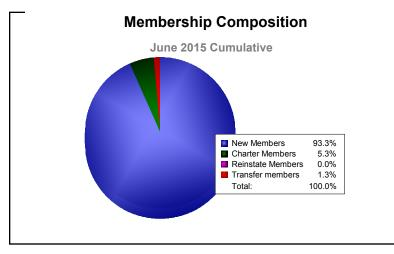
District 114 M

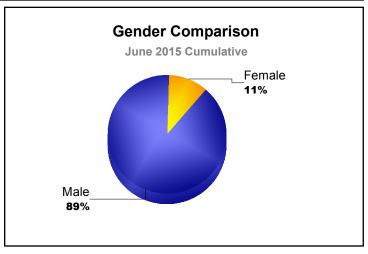
As of June 2015 Cumulative

Year	New Clubs	Dropped Clubs	Gain/ Loss Clubs	New Members	Charter Members	Reinstate Members	Transfer Members	Total Member Added	Total Members Dropped	Gain/ Loss Members
2010-2011	3	0	3	147	77	0	3	227	-121	106
2011-2012	2	0	2	166	71	1	3	241	-171	70
2012-2013	1	0	1	149	20	1	3	173	-80	93
2013-2014	4	0	4	156	114	4	4	278	-125	153
2014-2015	0	0	0	70	4	0	1	75	-70	5
Average	2	0	2	138	57	1	3	199	-113	85









MBR0065 Page 1 of 1 7/23/2015 9:09:09AM